

AmyProtec®42 (L10665)

Madumbi

Biomanagement













AmyProtec $^{\tiny{\$}}42$ (L10665)

Reg No. L10665, Act No 36 of 1947

A biological bactericide for the reduction of *Pectobacterium / Dickeya* spp (originally Erwinia) causing bacterial soft rot and black leg in potatoes.

AmyProtec® 42 contains spores of the beneficial bacteria Bacillus amyloliquefaciens strain FZB42, which have been widely used for their potential to suppress plant pathogenic fungi and bacteria.

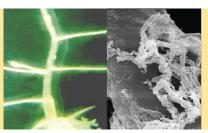
Why Use *AmyProtec* [®]42?

Features	Benefits	
Produces antimicrobial metabolites	Suppresses pathogen multiplication and spread	
Root growth stimulation	Improves general root health and development. Increases plant vigour and vitality	
Root colonisation	Insurance against root disease	
Induced Systemic Resistance (ISR)	Reduction in disease intensity and frequency when used as a preventative measure	
Easy to use	Versatile application strategies. Compatible with most crop protection products and fertilisers	
Highly concentrated liquid formulation	Cost effective solution with economical application rates	
One of the most thoroughly researched bacterial products available in South Africa	Proven history of performance and efficacy	
Non-toxic, non-GMO and no withholding period. OMRI Listed.	Suitable for use in organic agriculture	


How does *AmyProtec*®42 work?

AmyProtec®42 is a concentrated liquid formulation of Bacillus amyloliquefaciens strain FZB42, a non-pathogenic micro-organism occurring naturally in the soil.

These beneficial bacteria, when applied to plant roots, quickly colonise the root system forming a protective biofilm in which other bacteria and fungi cannot survive. Plant pathogens are therefore outcompeted and unable to infect and proliferate in plant tissues.



Microscopic and scanning electron microscope images of *Bacillus* spp. bacteria forming the protective biofilm on root surfaces.

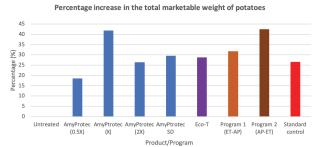


Bacillus amyloliquefaciens plated onto agar with pathogenic bacteria. The clear zone indicates a zone of inhibition where pathogenic bacteria will not grow due the the presence of antibiotics.

These pictures illustrate the mode of action of $AmyProtec^{\$}42$ in protecting plant roots and any associated tubers from disease. (Pictures courtesy of Andermatt BioControl).

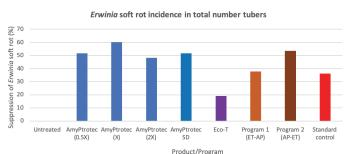
Trial data

The below results show that AmyProtec° 42 and Eco-T° used individually or in combination programs are suitable for use as in-furrow potato tuber seed treatments. The combination of after plant and emergence soil drench applications increases healthy vegetative growth and marketable tuber yield with good suppression of fungal and bacterial pathogens, causing powdery scab, *Fusarium* dry rot, common scab, and *Pectobacterium / Dickeya spp* (originally Erwinia) soft rot in potato grown under field conditions.





Significant increases in the weight of marketable potatoes (class 1 & 2) were observed compared to the untreated control. $AmyProtec^{@}42$ at 500ml/ha (X) and spray program 2 **(see below)** proved most effective with >41% increase in the total marketable weight of potatoes and differs substantially from the standard.)



Graph 2: Percentage reduction in *Pectobacterium / Dickeya* spp (originally *Erwinia*) soft rot in tubers.

Substantial suppression of on the tubers were observed when compared to the untreated control. AmyProtec 42 at all dosage rates proved to be very effective on potato tubers as well as Program 2 (see below). AmyProtec 42 applied in-furrow at planting (500ml/ha) with a follow up soil drench application after planting, delivered a suppression level of more than 60% of *Pectobacterium / Dickeya* spp (originally *Erwinia*) soft rot.

Program 1: Eco-T ®, AmyProtec ® 42

Program 2: AmyProtec®42, Eco-T®

Application timing with dosage rate of product in m_e or g per hec tare

- 1. ET in-furrow with planting: 500 g
- 2. AP soil drench 2 weeks after planting: 500 m.
- 3. ET soil drench 4 weeks after planting: 250 g
- 4. AP soil drench 8 weeks after planting: 500 m.
- 1. AP in-furrow with planting: 500 m,
- 2. ET soil drench 2 weeks after planting: 500 g
- 3. AP soil drench 4 weeks after planting: 500 m.
- 4. ET soil drench 8 weeks after planting: 250 g

Volume water in litre per hectare: In-furrow, 80L. After plant soil drench: 10 000L

The combination of AmyProtec @ 42 and Eco-T @ is suitable for use on potato tuber seed in-furrow and as after plant soil drench applications to tubers and emerged potato plants.

Diseases



Erwinia soft rot on potato tubers



Powdery scab on potato tuber



Complex of fungal diseases including *Fusarium* dry rot, common and powdery scab symptoms on potato tubers

Pectobacterium / Dickeya spp (originally Erwinia) is part of a complex of disease causing bacteria that result in the diseases commonly known as soft rot, black leg and stem rot of potatoes.

Pectobacterium / Dickeya spp (originally Erwinia) is a tuber-borne disease that results from and spreads with infected tubers which may be contaminated without showing symptoms of disease. Under favourable, wet conditions with high temperatures, the disease develops and spreads quickly making it difficult to manage. Soft rot and black leg may also occur at any stage and potatoes are at risk of developing the disease throughout the growing season. Harvested tubers that are infected, in field and during processing, may also develop symptoms during storage. These factors give Pectobacterium / Dickeya spp (originally Erwinia) the potential to cause significant direct and indirect crop losses.

Cultural management practices, such as planting dates, soil drainage, irrigation practice and proper sanitation, are commonly used in an effort to manage this disease. Chemical fungicides have little effect and often promote the disease as they leave a biological vacuum in which *Pectobacterium / Dickeya spp* (originally *Erwinia*) may proliferate. Building the crop's natural immunity and ensuring a balanced soil environment of beneficial organisms that will compete with *Pectobacterium / Dickeya* spp (originally *Erwinia*) therefore presents an opportunity for better disease management.

Registered Usages:

Crop/Pest	Rates and Volume	Remark
Potatoes	Apply 500ml/ha	Application timing and intervals
Pectobacterium / Dickeya spp		\cdot 1st $AmyProtec^\circ$ 42 application in furrow at planting or alternatively as a drench immediately after planting
(originally <i>Erwinia</i>)		\cdot 2nd $\emph{AmyProtec}^{\circ}$ 42 application 4 weeks after first application as a soil drench
		\cdot 3rd $\emph{AmyProtec}^{\circ}$ 42 application 8 weeks after first application as a soil drench
		Under conditions that are particularly favourable to the disease or in the soil know to have a history of disease additional applications of Amyprotec 42 may be done at 12 weeks and 16 weeks after the ÿrst application.
		NOTE: Product should be applied to ensure maximum infiltration into the root zone. In dry conditions it may be necessary to irrigate before and/or after application.

Certified by:



Registered, Marketed and Distributed by:



Manufactured by:



